

STEREO POWER AMPLIFIER

P-7100

- Powerful 11-parallel push-pull output stage in each channel delivers linear power into loads as low as one ohm Instrumentation amplifier type design of amplification stages Further refined MCS+ circuit topology Current feedback circuit combines excellent sound quality with total operation stability
- Bridged connection mode allows upgrading to true monophonic amplifier
- ●4-step gain control Massive Super Ring toroidal transformer rated for 1.5 kVA





Impressive power amplifier capable of delivering 1000 watts × 2 into 1 ohm – Amplification stages feature fully balanced signal paths as found in high-quality instrumentation amplifiers. Further refined MCS+ topology and current feedback design result in even better S/N ratio, distortion, and other performance parameters. Massive, high-efficiency 1.5 kVA toroidal transformer and 11-parallel push-pull arrangement of high-power transistors deliver enormous amounts of linear power into ultra-low loads down to one ohm.

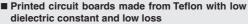
The P-7100 is a successor to the highly regarded P-7000, inheriting its general design policy and major features while realizing further improvements in various aspects. A major new highlight is the overall "instrumentation amplifier" configuration, which allows fully balanced signal transmission in all stages of the amplifier. In addition, the power amplifier section employs MCS+, an improved version of the innovative Multiple Circuit Summing principle developed by Accuphase. In conjunction with the famous current feedback topology, this provides further improved performance characteristics. Only strictly selected high-quality parts and materials are used throughout, and the output of the amplifier is designed to achieve very low impedance and constant drive voltage.

In the output stage, 11 pairs of high-power transistors with a rated collector dissipation of 150 watts are arranged in a parallel push-pull configuration for each channel. The devices are mounted to large heat sinks on both sides of the main chassis for efficient dissipation of thermal energy generated during operation. As a result, the amplifier is capable of delivering power in a linear progression down to an ultra-low load impedance of one ohm. Even speakers with very low impedances as well as speakers whose impedance fluctuates drastically can be driven with ease. By using the P-7100 in bridged mode, it is possible to create a monophonic amplifier with even higher power. This performance is sustained by a massive Super Ring toroidal transformer housed in an aluminum enclosure with excellent heat dissipation characteristics. The transformer is rated for 1.5 kVA, and is coupled with two large filtering capacitors rated for 56,000 μF each. This allows the amplifier to meet even the most demanding and rapidly fluctuating power requirements with ease.

The input stage features another Accuphase innovation called MCS+ (Multiple Circuit Summing) which helps to minimize noise. The material used for printed circuit boards has a decisive influence not only on electrical characteristics but also on the sonic end result. The P-7100 employs Teffon boards with extremely low dielectric constant and low loss. The copper foil side of PCBs and all input and output terminals as well as all major signal carrying points are gold plated. Balanced inputs help to shut out external noise. The combination of outstanding circuit design with top-quality materials and parts produces music of unsurpassed purity that immediately captures and enchants the listener. Hearing is believing.

■ 11-parallel push-pull power unit delivers guaranteed linear power output of 1000 watts into 1 ohm (music signals only), 500 watts into 2 ohms, 250 watts into 4 ohms and 125 watts into 8 ohms

The output stage uses high-power transistors with a rated collector dissipation of 150 watts and collector current of 15 amperes. These devices boast excellent frequency response, current amplification linearity, and switching characteristics.



* Teflon is a registered trademark of DuPont USA.

■ Robust power supply with Super Ring toroidal transformer and high filtering capacity

The P-7100 features a massive toroidal power transformer with a maximum rating of 1.5 kVA, and two large electrolytic capacitors rated for 56,000 μF each, specially selected for optimum sound quality.

■ Bridged connection allows upgrading to a true monophonic amplifier with 2000 watts into 2 ohms (music signals only), 1000 watts into 4 ohms, and 500 watts into 8 ohms

Bridged connection results in a monophonic amplifier with four times the power output than during stereo operation. This gives effortless dynamic power.

- Balanced inputs prevent externally induced noise
- 4-step gain selector minimizes residual noise (MAX, -3 dB, -6 dB, -12 dB)
- PCB copper foil and all major signal path components are gold-plated
- Mode selector makes it easy to switch between dual mono, stereo, or bridged operation
- Large direct-reading analog power meters with meter on/off button
- Input selector button (balanced/unbalanced) on front panel
- Oversize speaker terminals accept also Y lugs



Large speaker terminals



Highly reliable parts selected for sound quality



High-power transistors



transformer Filtering capacitors



Unbalanced/balanced input connectors





Gold-plated parts

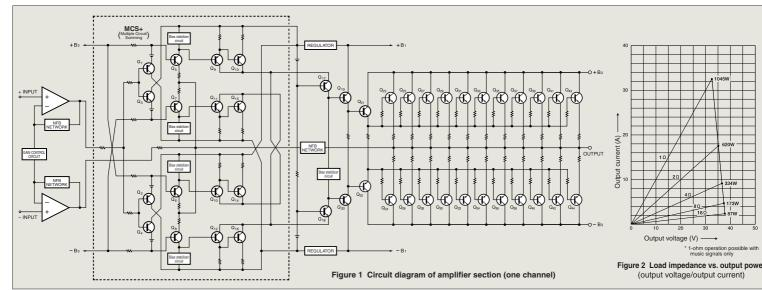
Gain selector



Meter and input selector buttons



Assembly with meter and protection circuitry

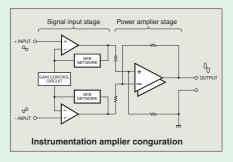


Instrumentation Amplifier Principle and Further Refined MCS+ Topology

Instrumentation amp configuration allows fully balanced signal paths

The amplifiation sections of the P-7100 feature the newly adopted "instrumentation amplifier" principle whereby all signal paths from the inputs to the power amp stage are fully balanced.

This results in excellent CMRR (Common Mode



Rejection Ratio) and minimal distortion. Another significant advantage is that external noise and other external influences are virtually shut out. The

Further refined MCS+ topology for even lower noise

Accuphase's original MCS (Multiple Circuit Summing) principle uses a number of identical circuits connected in parallel to achieve superior performance characteristics. MCS+ is a further refined



version of this approach. Improvements in the bias circuitry of the input-stage buffer amplifier result in greater stability. This in turn makes it possible to extend the parallel operation approach to the class-A drive stage of

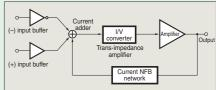
the current/voltage convert-

er, thereby further lowering

the noise floor.

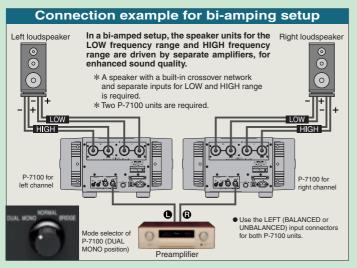
Current feedback circuit topology assures excellent phase characteristics in high range

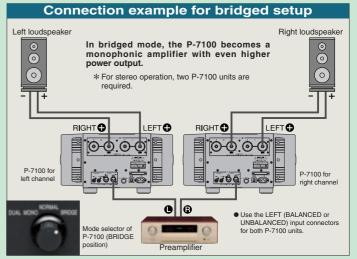
In the P-7100, the signal current rather than the more conventionally used voltage is used for feedback. Since the impedance at the current feedback point is very low, there is almost no phase shift. Phase compensation can therefore be kept at a minimum. A slight amount of NFB results in maximum improvement of circuit parameters.



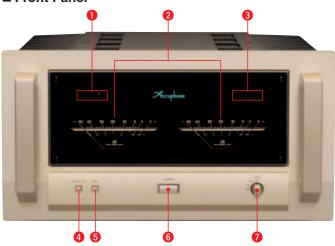
Principle of current feedback amplifier







■ Front Panel





- Input type indicators
- Power meters (dB and % scale)
- Bridged mode indicator
- Meter operation/illumination switch Input selector button
- BALANCED UNBALANCED
- Power switch Gain selector
- MAX -3 dB -6 dB -12 dB
- Speaker terminals

Unbalanced inputs

- Balanced inputs 1) Ground 2 Inverted (-) 3 Non-inverted (+)
- Mode selector
 - DUAL MONO NORMAL BRIDGE
- Circuit breaker³
- AC power supply connector★

- This product is available in versions for 120/230 V AC. Make sure that the voltage shown on the rear panel matches the AC line voltage in your area.
- The shape of the AC inlet and plug of the supplied power cord as well as the circuit breaker current rating depend on the voltage rating and destination country.

Supplied accessory

AC power cord

Parallel drive of output devices

Semiconductor devices for high frequency applications usually employ a multi-chip design where a number of small transistors or FETs are connected in parallel. This approach allows reducing inherent impedance and residual noise as compared to single device operation. In other words, linearity is improved. In physical terms, increasing the surface area of the chip prevents spot overheating by providing better heat dissipation, resulting in more stable operation.

Parallel connection in the output stage of the P-7100 uses a similar principle for distributing the current, which lets the amplifier easily deal with sudden demands for high current, such as caused by pulsive source signals. However, a parallel circuit as implemented by Accuphase is much more than a simple physical connection. Accuphase's extensive know-how gained through many years of intensive research and experimentation is in evidence here. Careful control of temperature characteristics, current matching of individual devices, and many other advanced measures are implemented. The overall result is minimized distortion at low currents and improved S/N ratio, which manifests itself as dramatically improved clarity and transparency at low listening levels. Ample current reserves make it possible to drive even extremely low loads with effortless authority. No-holds-barred performance and superb sound are the hallmarks of Accuphase amplifiers.

P-7100 Guaranteed Specifications

[Guaranteed specifications are measured according to EIA standard RS-490.]

Continuous Average Output Power (20 - 20,000 Hz)

Stereo operation 1,000 watts per channel into 1 ohm (*) 500 watts per channel into 2 ohms (both channels driven) 250 watts per channel into 4 ohms 125 watts per channel into 8 ohms

2 000 watts into 2 ohms (*) Monophonic operation (bridged connection) 1,000 watts into 4 ohms 500 watts into 8 ohms

Note: Load ratings marked (*) apply only to operation with music signals.

0.05% with 2 ohm load Total Harmonic Distortion Stereo operation (both channels driven)

0.03% with 4 to 16 ohm load Monophonic operation (bridged connection) 0.03% with 4 to 16 ohm load

Intermodulation Distortion 0.01%

At rated output: 20 - 20,000 Hz +0, -0.2 dB At 1 watt output: 0.5 - 160,000 Hz +0, -3.0 dB Frequency Response

28.0 dB (with GAIN selector at MAX) Gain

MAX, -3 dB, -6 dB, -12 dB Gain selection

Output Load impedance Stereo operation: 2 to 16 ohms Monophonic operation: 4 to 16 ohms

300

Damping Factor

Input Sensitivity Stereo operation 1.26 V for rated output 0.11 V for 1 watt output (with 8-ohm load) Monophonic operation 2.52 V for rated output

0.11 V for 1 watt output

 Input Impedance Balanced: 40 kilohms Unbalanced: 20 kilohms

Signal-to-Noise Ratio (A-weighted, input shorted, 122 dB (GAIN selector in MAX position) 127 dB (GAIN selector in -12 dB position) At rated output)

Logarithmic scale, with defeat switch Output Level Meters -60 dB to +3 dB (indication in %)

Power Requirements AC 120 V / 230 V. 50 / 60 Hz (Voltage as indicated on rear panel)

 Power Consumption 135 watts idle

945 watts in accordance with IEC-60065 **Maximum dimensions**

465 mm (18-5/16") width 258 mm (10-3/16") height 545 mm (21-7/16") depth

49.0 kg (108.0 lbs.) net

58.0 kg (127.9 lbs.) in shipping carton

